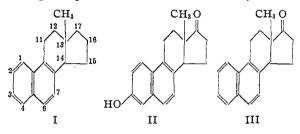
[CONTRIBUTION FROM THE CHEMISTRY LABORATORY OF THE UNIVERSITY OF MICHIGAN]

## The Synthesis of cis and trans 17-Equilenone

By W. E. BACHMANN AND A. L. WILDS<sup>1</sup>

Recently we described the synthesis of dand l-equilenin and the diastereoisomers d- and l-isoequilenin.<sup>2</sup> Of the four optically active stereoisomers, only the d-equilenin (the natural hormone) possesses appreciable estrogenic activity. It appeared of interest to determine the effect of removing the hydroxyl group from the molecule. Accordingly, we have synthesized desoxyequilenin and desoxyisoequilenin, both in the racemic forms.

As a matter of convenience in naming the derivatives of equilenin, we propose the following system of nomenclature. The hydrocarbon I is called equilenane, and the sterol system of numbering the positions is retained. The hydrocar-

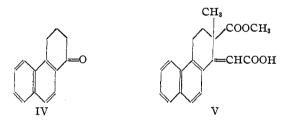


bon can exist in cis and trans forms, each of which is resolvable into optically active isomers, in virtue of the asymmetric carbon atoms at positions 13 and 14. On this basis the sex hormone equilenin (II) is either cis or trans d-3-hydroxy-17equilenone, the exact configuration not being known definitely. The desoxy compound III is called 17-equilenone and can exist in the four forms: cis d- and l-equilenone and trans d- and *l*-equilenone. This system of nomenclature will be particularly useful in naming homologs of equilenin and isoequilenin and also isomers of equilenin in which the hydroxyl group has been shifted to various positions in the molecule, compounds which have been synthesized already in this Laboratory.

Although we have synthesized the *cis* and *trans* forms of 17-equilenone, nothing definite is known concerning their configurations or even their relation to equilenin and isoequilenin. Until such information is forthcoming, the compounds are called  $\alpha$ -17-equilenone and  $\beta$ -17-

equilenone, it being understood that one of them is *cis-dl*-17-equilenone and the other *trans-dl*-17-equilenone. If one can assume that the hydrocarbon obtained by Marker and Rohrmann<sup>3</sup> from natural sources is the equilenane corresponding to equilenin and not to the diastereoisomer, then it should be possible to determine which of the forms of 17-equilenone is related to the natural hormone by resolution of the racemic mixtures and reduction of the optically active forms to the hydrocarbons. This is now under investigation.

The synthesis of the 17-equilenones was accomplished by the same series of reactions which was employed to prepare equilenin and isoequilenin, the starting material in the present synthesis being the readily available 1-keto-1,2,3,4-tetrahydrophenanthrene (IV). Inasmuch as the



formulas of the intermediates are identical in the two series, except for a methoxyl group, the formulas are not reproduced in this paper. One point seems worthy of further mention. On dehydration of the hydroxy ester, produced through the Reformatsky reaction from 2-methyl-2-carbomethoxy-1-keto-1,2,3,4-tetrahydrophenanthrene and methyl bromoacetate, a mixture of two unsaturated acids (corresponding to the dicarboxylic acid of V) is formed, one of them readily forming an anhydride. On reduction each unsaturated acid gives a mixture of the same two reduced acids. This fact is considered proof that in the process of dehydration no migration of the methyl group from the 2- to the 1-position takes place. Complete confirmation of the structure of the unsaturated acids was obtained by oxidizing the mono methyl ester (V) of one of them to 2 - methyl - 2 - carbomethoxy - 1 - keto - 1,2,3,4tetrahydrophenanthrene. A similar result was (3) Marker and Rohrmann, ibid., 61, 3314 (1939).

<sup>(1)</sup> From part of the Ph.D. dissertation of A. L. Wilds.

<sup>(2)</sup> Bachmann, Cole and Wilds, THIS JOURNAL, 62, 824 (1940).

obtained with the 7-methoxy unsaturated acid which is an intermediate in the synthesis of equilenin. In view of these results, there can be no doubt concerning the structures of the steroids which have been synthesized.

The racemic cis and trans forms of 17-equilenone failed to induce estrus in ovariectomized rats when injected in amounts as high as 500  $\gamma$ (Dr. J. T. Bradbury). This precludes any one optically active form from being active in doses less than 250  $\gamma$ , provided that the activity of one antipode is not affected by the presence of the other. Since one of the forms present in the racemic mixtures possesses the configuration of dequilenin, which is active in 30  $\gamma$  doses under the same conditions of testing, it is apparent that removal of the 3-hydroxyl group from the equilenin molecule has resulted in loss of estrogenic activity. This result, taken in conjunction with the lack of activity of the stereoisomers of equilenin, demonstrates the importance of the hydroxyl group as well as the configuration for estrogenic activity of the equilenin molecule.

## Experimental

Methyl 1 - Keto - 1,2,3,4 - tetrahydrophenanthrene - 2glyoxalate .--- Certain improvements were made in the preparation of 1-ketotetrahydrophenanthrene whereby the compound was obtained in higher yields than have been reported previously. Twenty cc. of absolute alcohol was added to a mixture of 5.6 g. of sodium and 20 cc. of benzene. When the vigorous reaction had subsided, 50 cc. of diethyl malonate was added and the mixture was refluxed until a clear solution was obtained. To the chilled solution was added 38.5 g, of  $\beta$ -(1-naphthyl)-ethyl bromide<sup>4</sup> in 50 cc, of benzene and the mixture was refluxed for twelve hours, after which it was worked up in the usual manner. The  $\gamma$ -(1-naphthyl)-butyric acid obtained by decarboxylation of the substituted malonic acid was purified by distillation under reduced pressure followed by recrystallization from benzene-petroleum ether; m. p. 109-110°; yield, 33 g. (94%). A sample purified by sublimation under reduced pressure and recrystallization melted at 110.5-112°, a value higher than any that has been reported.

A mixture of 13 g. of the aforementioned acid, 25 cc. of ether, 2 drops of pyridine and 8 cc. of thionyl chloride was allowed to stand at room temperature for one-half hour and then warmed for ten minutes. The ether and excess of thionyl chloride were removed under reduced pressure, a few cc. of benzene was added and the solvent again removed under reduced pressure, finally at 1 mm. in order to remove traces of thionyl chloride. A solution of the acid chloride in 60 cc. of benzene was cooled in ice and water until partial solidification took place, when a solution of 15 cc. of stannic chloride in 15 cc. of benzene was added. After being swirled for five minutes at 5°, the mixture was hydrolyzed with ice and 50 cc. of concentrated hydrochloric acid; a little ether was added in order to break up the emulsion which formed. The 1-ketotetrahydrophenanthrene was distilled under reduced pressure and then recrystallized from methanol; m. p. 94-96°; yield, 11.0-11.2 g. (92-94%). Haworth<sup>5</sup> obtained this ketone in 70-75% yield by cyclizing the acid by means of 85% sulfuric acid, and Hoch<sup>4</sup> obtained a 70% yield by interaction of the free acid and stannic chloride.

The glyoxalate was obtained in 95% yield from 1-ketotetrahydrophenanthrene (19.6 g.), methyl oxalate (23.6 g.) and sodium methoxide (from 4.6 g. of sodium) in benzene (150 cc.) in a nitrogen atmosphere according to the procedure described for the corresponding 7-methoxy derivative.<sup>2</sup> An 85% yield was obtained when the condensation was carried out in air. The glyoxalate (26.9 g.) crystallized from methanol in light-yellow prisms; m. p. 106–108°. The solid formed on cooling the melt remelted at 90–91°; seeding at 95° caused the melt to solidify slowly, the solid remelting at 106–108°. A red-brown color is formed when the glyoxalate is treated with an alcoholic solution of ferric chloride or with concentrated sulfuric acid.

Anal. Calcd. for  $C_{17}H_{14}O_4$ : C, 72.3; H, 5.0. Found: C, 72.3; H, 5.1.

Methyl Ester of 1-Keto-1,2,3,4-tetrahydro-2-phenanthroic Acid .-- Ten grams of the glyoxalate and 5 g. of powdered soft glass were heated at 180–200  $^\circ$  for forty-five minutes with occasional stirring. Frequently the glyoxalate could be decarbonylated without the use of glass. A solution of the product in acetone was treated with Norit, filtered, concentrated and treated with methanol. The total yield of product melting at 85-90° was 8.1-8.4 g. (90-93%). At times the crude product melted at  $70-90^{\circ}$ , but this also gave excellent results in the next step. A sample of the compound sublimed at 0.5 mm. and then recrystallized from methanol formed colorless plates or needles melting at 88-90° with previous softening. Alcoholic ferric chloride slowly gives a deep blue-green color with the pure ester, while concentrated sulfuric acid gives a light orange color.

Anal. Calcd. for  $C_{16}H_{14}O_3$ : C, 75.6; H, 5.5. Found: C, 75.7; H, 5.4.

2 - Methyl - 2 - carbomethoxy - 1 - keto - 1,2,3,4 - tetrahydrophenanthrene.-To a solution of sodium methoxide prepared from 10 g. of sodium and 150 cc. of methanol was added 25.4 g, of the aforementioned keto ester and 90 cc. of benzene. After being refluxed for thirty minutes, the mixture was chilled, treated with 15 cc. of methyl iodide and allowed to stand at room temperature for forty-five minutes. A second 15-cc. portion of methyl iodide was added, the mixture allowed to stand at room temperature for thirty minutes and then refluxed for the same length of time. The product, isolated in the usual manner, crystallized from methanol in colorless prisms; m. p. 79-80.5°; yield, 25.3 g. (94%). A sample purified by sublimation and recrystallization melted at 79.5-80.5°. The compound gave no color with alcoholic ferric chloride solution; with concentrated sulfuric acid a light orange color was produced.

Anal. Calcd. for  $C_{17}H_{16}O_3$ : C, 76.1; H 6.0. Found: C, 76.0; H, 6.0.

<sup>(4)</sup> Hoch, Bull. soc. chim., [5] 5, 264 (1938).

<sup>(5)</sup> Haworth, J. Chem. Soc., 1130 (1932).

When the compound was warmed with 40% potassium hydroxide solution a good yield of 1-keto-2-methyl-1,2,3,4-tetrahydrophenanthrene was obtained.

Dimethyl Ester of 1-Hydroxy-2-methyl-2-carboxy-1,2,3,4-tetrahydrophenanthrene-1-acetic Acid.—The Reformatsky reaction using the aforementioned methyl keto ester was carried out in the manner described.<sup>2</sup> A colorless crystalline addition compound was formed in the reaction. From 2 g. of methyl keto ester 2.32 g. (91%) of the Reformatsky ester was formed which melted at 127-131°. On a 13.4-g. run, the first crop of product weighed 14.5 g. (85%); by re-treating the oil in the mother liquor with zinc and methyl bromoacetate the yield was raised to 93%. The hydroxy ester crystallized from acetonemethanol in colorless prisms melting at 131-133°. When a few crystals were dropped into sulfuric acid, they acquired a transient blue color, changing to green, and finally an orange solution resulted.

Anal. Calcd. for  $C_{2c}H_{22}O_5$ : C, 70.2; H, 6.4. Found: C, 69.9; H, 6.2.

Warming 0.1 g. of the hydroxy ester with 40% potassium hydroxide gave 0.04 g. of 1-keto-2-methyl-1,2,3,4-tetra-hydrophenanthrene.

Dehydration of the Reformatsky Ester.—This process was carried out in the manner described.<sup>2</sup> The mixture of *anti* unsaturated acid and *syn* unsaturated acid anhydride (0.52 g.) from 0.68 g. of hydroxy ester was dissolved in hot acetone, boiled with Norit, filtered and evaporated to a small volume; on adding alcohol and cooling there crystallized 0.07 g. of cream-colored, heavy needles of the anhydride of *syn*-2-methyl-2-carboxy-1,2,3,4-tetrahydrophenanthrylidene-1-acetic acid; m. p. 188.5–189.5°.

Anal. Calcd. for  $C_{18}H_{14}O_8$ : C, 77.7; H, 5.0. Found: C, 77.6; H, 4.8.

Dilution of the acetone-alcohol filtrate with water precipitated a solid which on recrystallization from benzeneligroin yielded 0.33 g. of the *anti* 2-methyl-2-carboxy-1,2,3,4 - tetrahydrophenanthrylidene - 1 - acetic acid. The pure acid crystallized in colorless square plates melting at 220-221°.

Anal. Calcd. for  $C_{15}H_{16}O_4$ : C, 73.0; H, 5.4. Found: C, 72.8; H, 5.3.

From the filtrate an additional 0.04 g. of the anhydride was isolated.

The dimethyl ester of the *anti* unsaturated acid, prepared by means of diazomethane, crystallized from methanol in colorless plates; m. p. 110-111°.

Anal. Calcd. for  $C_{20}H_{20}O_4$ : C, 74.1; H, 6.2. Found: C, 74.1; H, 5.9.

Oxidation of the Unsaturated Acid.—For the oxidation we used the monomethyl ester (V) of the *anti* unsaturated acid in the form of its water soluble sodium salt; as the neutral ketone was formed on oxidation it was extracted by benzene and thus escaped the further action of the oxidizing agent. The monomethyl ester was prepared by refluxing a mixture of 1.25 g. of the dimethyl ester of the *anti*-unsaturated acid, 4.3 cc. of N sodium hydroxide and 20 cc. of methanol for two hours After two recrystallizations from methanol the monomethyl ester (1.17 g.) formed colorless prisms which melted at 197-199°. A solution of 0.31 g. of the compound in 30 cc. of water con-

taining 1.5 cc. of N sodium hydroxide was covered with 10 cc. of benzene. A few drops of a solution of 0.31 g. of potassium permanganate in 50 cc. of water were added, and when the color had disappeared (warming if necessary) the solution was cooled to 0° and the remaining permanganate solution was added in portions during fifteen minutes, allowing each portion to decolorize before more was added. After three hours at 0°, the mixture was diluted and made acid to congo red. Some ether was added to the mixture, the organic layer was separated, washed with water and sodium bicarbonate solution and evaporated. Sublimation of the residue at 180-200° at 0.4 mm. followed by recrystallization yielded 0.15 g. of 2-methyl-2-carbomethoxy-1-keto-1,2,3,4-tetrahydrophenanthrene. The oxidation of the 7-methoxy derivative was carried out in a similar manner.

cis and trans 2-Methyl-2-carboxy-1,2,3,4-tetrahydrophenanthrene-1-acetic Acid.—A warm aqueous solution of the potassium salt from 0.3 g. of the *anti* unsaturated acid was shaken with 10 g. of 2% sodium amalgam for fifteen minutes. The reduced acids were dried and dissolved in a mixture of 1.2 cc. of acetic acid and 1.8 cc. of xylene by heating. On cooling, 0.20 g. of  $\alpha$ -2-methyl-2-carboxy-1,2,3,4-tetrahydrophenanthrene-1-acetic acid crystallized in colorless needles. After a recrystallization from benzene-acetic acid the acid melted at 228-229°. It can be sublimed at 240° under reduced pressure without decomposition. In contrast to the unsaturated acid, it gave no color with concentrated sulfuric acid.

Anal. Calcd. for  $C_{18}H_{18}O_4$ : C, 72.5; H, 6.0. Found: C, 72.6; H, 6.5.

The dimethyl ester of this acid, prepared in 95% yield by means of diazomethane, crystallized from methanolacetone in colorless prisms; m. p.  $106-107^{\circ}$ .

Anal. Calcd. for  $C_{20}H_{22}O_4$ : C, 73.7; H, 6.7. Found: C, 73.3; H, 6.5.

The xylene-acetic acid filtrate from the  $\alpha$ -acid was evaporated and the residue crystallized from benzene; in this manner 0.08 g. of the  $\beta$ -acid was obtained; m. p. 160– 165° with gas evolution (solvent). A sample of the acid was prepared in a pure condition, free from solvent of crystallization, by hydrolysis of its pure monomethyl ester (preparation given below); from dilute acetic acid the  $\beta$ -2-methyl-2-carboxy-1,2,3,4-tetrahydrophenanthrene-1acetic acid crystallized in clusters of colorless plates; m. p. 182-183°.

Anal. Calcd. for  $C_{18}H_{18}O_4$ : C, 72.5; H, 6.0. Found: C, 72.4; H, 6.2.

The dimethyl ester of the  $\beta$ -acid was not obtained crystalline. For this reason the isomeric acids may also be separated readily through their dimethyl esters.

Reduction of the salt obtained from the anhydride of synunsaturated acid gave the same reduced acids in essentially the same proportions. In view of this result we usually reduced the mixture of the salts of the unsaturated acids as they were obtained in the dehydration reaction of the Reformatsky ester, without isolation of the free unsaturated acids. This was carried out on 5 to 6 g. quantities of Reformatsky ester as was done with the 7-methoxy derivative.<sup>2</sup>

 $\alpha$  - 2 - Methyl - 2 - carbomethoxy - 1,2,3,4 - tetrahydrophenanthrene-1-acetic Acid.—A mixture of 3.26 g. of the dimethyl ester (m. p. 106°) of the  $\alpha$ -acid, 10.5 cc. of N sodium hydroxide and 50 cc. of methanol was refluxed for two hours. After removal of the methanol, the residue was dissolved in water. On acidification of the solution the acid ester precipitated in crystalline form, which was suitable for the next step. The acid can be recrystallized by dissolving it in aqueous acetone and allowing the acetone to evaporate slowly. In this manner the compound was obtained in stout, gleaming, colorless needles; m. p. 133–134°; yield, practically quantitative.

Anal. Calcd. for  $C_{19}H_{20}O_4$ : C, 73.1; H, 6.4. Found: C, 72.5; H, 6.2.

Arndt-Eistert Reaction on the  $\alpha$ -Acid Ester.—The reaction was carried out in the manner described for the 7methoxy derivative.<sup>2</sup> From 1.56 g. of the acid ester 1.53 g. (90%) of the dimethyl ester of  $\alpha$ -2-methyl-2-carboxy-1,2,3,4-tetrahydrophenanthrene-1-propionic acid (m. p. 92-97°) was obtained which was sufficiently pure for cyclization. A sample purified by sublimation under reduced pressure crystallized from methanol in colorless cubes; m. p. 98-99°.

Anal. Calcd. for  $C_{21}H_{24}O_4$ : C, 74.1; H, 7.1. Found: C, 73.9; H, 7.0.

The free dicarboxylic acid obtained by hydrolysis of the ester by a concentrated solution of potassium hydroxide in methanol crystallized from xylene-acetic acid in broad, colorless needles; m. p. 213-213.5°.

Anal. Calcd. for  $C_{19}H_{20}O_4$ : C, 73.1; H, 6.4. Found: C, 72.8; H, 6.5.

 $\alpha$ -dl-16-Carbomethoxy-17-equilenone.—The cyclization of the aforementioned dimethyl ester was accomplished by means of sodium methoxide in benzene in an atmosphere of nitrogen in the manner described.<sup>2</sup> From 0.2 g. of the dimethyl ester of the substituted propionic acid 0.16 g. (88%) of the cyclized product was obtained in crystalline form. A sample after sublimation at 200° at 0.4 mm. crystallized from methanol-acetone in colorless needlelike prisms; m. p. 124–125°. It gave a bluish-purple color with an alcoholic ferric chloride solution.

Anal. Calcd. for  $C_{20}H_{20}O_3$ : C, 77.9; H, 6.5. Found: C, 77.8; H, 6.5.

 $\alpha$ -dl-17-Equilenone.—A suspension of 0.6 g. of  $\alpha$ -dl-16carbomethoxy-17-equilenone in 15 cc. of acetic acid, 6 cc. of concentrated hydrochloric acid and 1.2 cc. of water was refluxed in an atmosphere of nitrogen for one hour. The solution was boiled with charcoal, filtered and evaporated to dryness under reduced pressure. A benzene solution of the residue was shaken with sodium bicarbonate solution, the benzene was evaporated, the residue dissolved in alcohol, the solution heated with charcoal, filtered, and concentrated. From the solution a total of 0.46 g. (94%) of the  $\alpha$ -dl-17-equilenone was obtained in the form of colorless plates. The purest sample, obtained by sublimation under reduced pressure and crystallization from methanol-acetone, melted at 100-101°.

Anal. Calcd. for  $C_{18}H_{18}O$ : C, 86.4; H, 7.2. Found: C, 86.1; H, 7.2.

The same ketone was obtained, although in poorer yields, by heating the free dicarboxylic acid with acetic anhydride and subliming the residue under reduced pressure. Pyrolysis of the lead salt likewise yielded the cyclic ketone.

The **picrate** of  $\alpha$ -*dl*-17-equilenone crystallized from alcohol in fine, yellow needles; m. p. 109.5–110.5°.

Anal. Calcd. for  $C_{15}H_{15}O \cdot C_6H_3O_7N_3$ : N, 8.77. Found: N, 8.76.

A portion of the cyclic ketone was converted to 1,2cyclopentenophenanthrene by reduction and dehydrogenation. A mixture of 0.175 g. of the ketone and 10 g. of amalgamated zinc in 2.5 cc. of water, 15 cc. of concentrated hydrochloric acid, 2.5 cc. of acetic acid and 1 cc. of toluene was refluxed for twenty-four hours. The product was sublimed under reduced pressure and then heated with 0.1 g. of palladium-charcoal catalyst at 330° for one and onehalf hours. The product obtained by extraction with acetone was sublimed and then recrystallized from alcohol and from acetic acid, yielding 15 mg. of pure 1,2-cyclopentenophenanthrene.

 $\beta$  - 2 - Methyl - 2 - carbomethoxy - 1,2,3,4 - tetrahydrophenanthrene-1-acetic Acid.—The crude  $\beta$ -acid (m. p. 160–165°) (1.6 g.) was treated with diazomethane in ether. The dimethyl ester, which did not crystallize, was converted to the acid ester by partial hydrolysis exactly as described for the isomer. The acid ester crystallized from ether in large, stout, colorless needles; m. p. 155–157.5°; yield, 1.0 g. Recrystallization of a sample from acetone raised the melting point to 156–158°.

Anal. Calcd. for  $C_{19}H_{20}O_4$ : C, 73.1; H, 6.4. Found: C, 73.0; H, 6.4.

β-dl-17-Equilenone.---The Arndt-Eistert reaction was carried out on 1.2 g. of the aforementioned acid ester. The product after sublimation at 200° at 0.5 mm. was an oil which did not crystallize. It was cyclized by one hour of heating with sodium methoxide (from 0.125 g. of sodium) in benzene (10 cc.) in an atmosphere of nitrogen. The β-dl-16-carbomethoxy-17-equilenone crystallized from methanol in colorless plates (0.75 g.). When it was dissolved in hot acetone, the solution concentrated and treated with methanol, fine thread-like crystals and a few plates crystallized. When the mixture was warmed, the fine crystals dissolved and on cooling the solution only stout colorless plates precipitated; m. p. 131.5-133.5° (vac.). A sample recrystallized repeatedly melted at 134-134.5° (vac.). The compound gives a blue color with alcoholic ferric chloride.

Anal. Calcd. for  $C_{20}H_{20}O_3$ : C, 77.9; H, 6.5. Found: C, 78.0; H, 6.5.

A mixture of 0.44 g. of the  $\beta$ -dl-16-carbomethoxy-17equilenone, 12 cc. of acetic acid, 4 cc. of concentrated hydrochloric acid and 1 cc. of water was refluxed in an atmosphere of nitrogen for one hour. On being cooled, the solution deposited the  $\beta$ -dl-17-equilenone in practically quantitative yield. After sublimation under reduced pressure it crystallized from acetone-alcohol in colorless plates; m. p. 188.5-189.5° (vac.). It failed to form a crystalline picrate in alcohol and in benzene solution.

Anal. Calcd. for C<sub>18</sub>H<sub>18</sub>O: C, 86.4; H, 7.2. Found: C. 86.3; H, 7.2.

## Summary

The synthesis of the cis and trans forms of 17-

equilenone (desoxyequilenin and desoxyisoequilenin) is described.

Neither compound has shown estrogenic ac-

tivity when injected into ovariectomized rats in amounts up to 500  $\gamma$ .

Ann Arbor, Michigan Received June 19, 1940

[CONTRIBUTION FROM THE NOVES CHEMICAL LABORATORY, UNIVERSITY OF ILLINOIS]

## The Trimerization of Vinyl Mesityl Ketone

BY REYNOLD C. FUSON AND C. H. MCKEEVER<sup>1</sup>

The polymerization of vinyl mesityl ketone was attempted in order to study the effect of steric hindrance on this type of reaction.

Vinyl mesityl ketone was prepared from mesitylene and  $\beta$ -chloropropionyl chloride by the Friedel–Crafts method. Apparently the  $\beta$ -chloropropiomesitylene which might have been expected spontaneously lost hydrogen chloride. The vinyl ketone absorbed bromine to give a dibromide from which it could be regained by treatment with sodium iodide. It readily decolorized a dilute solution of potassium permanganate. Reduction using Raney nickel as catalyst yielded propiomesitylene. The saturated ketone was identified by comparison of its dinitro derivative with an authentic sample.

The vinyl ketone is very stable. It can be distilled undecomposed and even after years' standing exposed to the air shows no change. Polycondensation was induced, however, by heating in the presence of methanol and anhydrous potassium carbonate. The chief product was a trimer. The formation of the trimer may be pictured in the following way.

 $C_{9}H_{11}COCH=CH_{2} + CH_{3}OH \longrightarrow$   $C_{9}H_{11}COCH_{2}CH_{2}OCH_{3}$   $C_{9}H_{11}COCH_{2}CH_{2}OCH_{3} + C_{9}H_{11}COCH=CH_{2} \longrightarrow$   $C_{9}H_{11}COCH_{2}CH_{2}$   $C_{9}H_{11}COCH_{2}CH_{2}$   $C_{9}H_{11}COCH_{2}CH_{2}$ 

 $C_{9}H_{11}COCHCH_{2}OCH_{3} + C_{9}H_{11}COCH=CH_{2} \longrightarrow C_{9}H_{11}COCH_{2}CH_{2}$  $C_{9}H_{11}COCH_{2}CH_{2}$  $C_{9}H_{11}COCHCH_{2}$ 

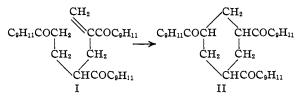
C<sub>2</sub>H<sub>11</sub>COCHCH<sub>2</sub>OCH<sub>3</sub>

Loss of a molecule of methanol from the trimolecular condensation product would give the trimer, I.

It appeared likely that the failure of the condensation to continue beyond the trimer stage might be due to cyclization. The ring closure

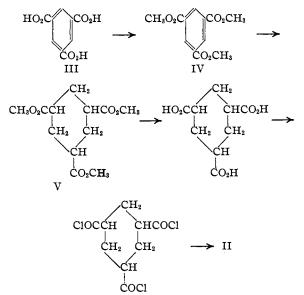
(1) Röhm and Haas Research Assistant.

step would be similar in nature to the condensations proposed to explain the formation of the linear products.



The cyclic structure (II) would also account for the failure of the trimer to give tests for unsaturation.

The highly hindered character of the triketone complicated the problem of identification by methods which involved degradation. Its synthesis was therefore attempted. 1,3,5-Trimesitoylcyclohexane was made from trimesic acid by the following sequence of reactions.



The methyl hexahydrotrimesate (V) was obtained by reducing methyl trimesate (IV) with Raney nickel under pressure. The reduced ester was purified and analyzed but the corresponding free